
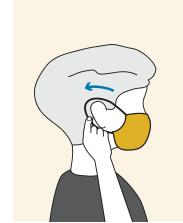
How to Properly Wear a Face Covering/Mask






Ensure the proper side of the face covering/mask faces outwards.



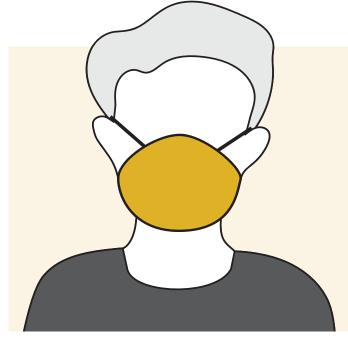
Secure the strings behind your head or over your ears.



If present on face covering/mask, press the metallic strip to fit the shape of the nose.



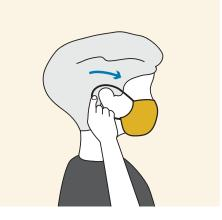
Cover mouth and nose fully with the face covering/mask, making sure there are no gaps.



Wear a face covering/mask!



Do not touch your face covering/mask while wearing it.



Remove face covering/mask from behind by holding the strings with clean hands.